


EXERCISE IS ESSENTIAL FOR LONG-TERM HEALTH, VITALITY AND REACHING YOUR WEIGHT MANAGEMENT GOALS.

Exercise consists of not just cardiovascular exercises (running, walking, aerobics or group exercise classes, spinning classes, elliptical, swimming, rowing, biking), but weight resistance, too. In fact, building lean muscle is really what will start reshaping your body to develop that lean, active and fit body you desire! Unfortunately, as we age, we lose muscle mass. Muscle protects our bones, and it's integral to ensure we work hard to protect and keep our muscle. Muscle also dictates our metabolism. The more lean muscle we have, the better our weight management efforts will be.

It is important to fit in your fitness! Schedule it into your day and week and be sure to get your weight training and cardio in.

The exercise calendar included is a great way to get fitness into your routine. (Although you can see we start on a Wednesday for our global "Weigh-in Wednesday," but if you prefer to start on a different day, that's no problem — just adjust your calendar.)

This exercise calendar is geared towards beginner and intermediate fitness levels, but, if you need to start with less minutes or pick a day of cardio followed by a day of weight training, that's fine, too! The point is that this is your journey, and it is most important to start somewhere! If you are already a fitness fanatic, athlete or already have a great workout regime in place, keep it up; by changing your eating with the GoTrim™ 30-Day Jump-Start Kit, you will only see improvements in your performance, recovery, weight, body fat and inches lost.







Consult your physician before starting this or any other exercise programme. If you experience faintness, lightheadedness, dizziness, pain or shortness of breath at any time while exercising, you should stop immediately and consult your physician or other healthcare professional. Do not start this programme if your physician or healthcare provider advises against it. Results shown may not be typical. Individual results may vary.




- 1. If you are new to exercise, it is highly recommended to hire a certified personal trainer, even if it is for just a few sessions. A personal trainer will help you put together a routine to reach your goals and show you how to perform each exercise correctly, and even learn more ways to workout. The picture tutorials listed in this document use mostly free weights or dumbbells but many gyms have weight resistance machines that tackle each muscle group and are easy to use.
- 2. Calculating your target heart rate can help you find your fit with exercise. Maximum heart rate is how many times your heart should beat during exercise. You can calculate your maximum heart rate by subtracting your age from 220. To reach your target heart rate for exercise, you want to stay between 50 percent (beginner) to 85 percent (advanced) of your maximum heart rate.
- 3. HIIT (High Intensity Interval Training) can make a shorter workout more impactful. Gone are the days of spending hours on the treadmill; with HIIT training, those shorter workouts can really jump-start your body. Whether you are advanced or a beginner, you can perform HIIT training. For example, a beginner doing 30 minutes of cardio, such as walking, may walk at his or her regular speed for one minute, then faster for one minute for the entire 30 minutes of exercise. An advanced person may jog for one minute and sprint for 30 seconds during their entire 30 minutes of exercise. The point: You can do HIIT with almost anything you do.



SUN	MON	TUES	WED	THURS	FRI	SAT
		fore" Pictures surements	PHASE 1 STARTS No exercise Light 15–30 min. walk	PHASE 1 No exercise Light 15–30 min. walk	PHASE 1 No exercise Light 15–30 min. walk	PHASE 1 No exercise Light 15–30 min. walk
PHASE 1 No exercise Light 15–30 min. walk	PHASE 1 No exercise Light 15–30 min. walk	PHASE 1 No exercise Light 15–30 min. walk	PHASE 2 STARTS • 30 min. cardio • 20 min. weights (Back)	PHASE 2 • 35 min. cardio • 20 min. weights (Chest)	• Try a new exercise class! Or do something you normally don't do for at least 30 min.	PHASE 2 • No exercise (unless you want to)
PHASE 2 • 30 min. cardio • 30 min. weights (Legs)	PHASE 2 • 35 min. cardio • 20 min. weights (Biceps)	PHASE 2 • 30 min. cardio • 30 min. weights (Shoulders & Abs)	PHASE 2 No exercise	• Try a new exercise class! Or do something you normally don't do for at least 30 min.	PHASE 2 • 40 min. weights (Triceps, Chest, Abs)	PHASE 2 No exercise
PHASE 2 • 30 min. cardio • 30 min. weights (Back)	PHASE 2 • 35 min. cardio • 20 min. weights (Legs)	PHASE 2 • 30 min. cardio • 30 min. weights (Shoulders & Abs)	PHASE 2 No exercise	PHASE 2 • 40 min. weights (Biceps & Triceps)	PHASE 2 • 35 min. cardio • 20 min. weights (Chest & Abs)	PHASE 2 • 30 min. cardio • 30 min. weights (Back)
PHASE 2 No exercise	PHASE 2 Try a new exercise class! Or do something you normally don't do for at least 30 min.	PHASE 2 • 40 min. weights (Full Body)	PHASE 2 • 30 min. cardio • 30 min. weights (Legs & Abs)	30 YOU DID IT! • Take "After" Pictures and Measurements • Share your success: findyourfit@marketamerica.com		

AB-BUILDING EXERCISES



ARM BUILDING EXERCISES



Dumbbell Alternate Bicep Curl



Biceps Curl



One-Arm Dumbbell Triceps Extension



Seated Dumbbell Alternate Curl





One-Arm Dumbbell Row



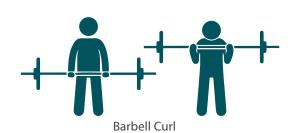
One-Arm Seated Dumbbell Curl



Farmer Walk



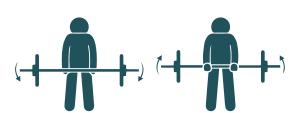
Triceps Pushdown



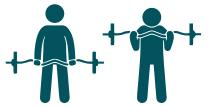









Behind-The-Back Barbell Wrist Curl



EZ-Bar Curl

SHOULDER AND NECK BUILDING EXERCISES







CHEST BUILDING EXERCISES



Barbell Bench Press



Incline Barbell Bench Press



Decline Barbell Bench Press



Dumbbell Pullover



Flat Bench Dumbbell Press



Incline Dumbbell Press



Incline Push-Up



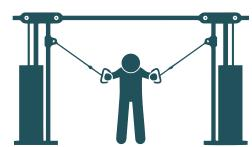
Decline Push-Up



Dips Chest



Cable Crossover Machine





Machine Bench Press



Butterfly Chest Workout

LEG BUILDING EXERCISES



One-Legged Cable Kickback



Cable Hip Abduction







Lying Leg Curls

Thigh Adductor



Dumbbell Seated Calf Raise





Leg Press



Standing Barbell Calf Raise



Snatch Deadlift



Box Squat



Barbell Full Squat



Kettlebell Pistol Squat







Tire Flip Workout




Barbell Glute Bridge





Floor Glute-Ham Raise

BACK BUILDING EXERCISES



NOTES

